

Littleton Public Schools

Family Survey Fall 2024







Summary

Topic Description	Results
Family Efficacy How confident families are with regard to key parenting skills.	87%
Family Engagement The degree to which families become involved with and interact with their child's school.	89%
Family Support Families' perceptions of the amount of academic and social support that they provide their child with outside of school.	86%
School Climate Perceptions of the overall social and learning climate of the school.	93%
School Fit Families' perceptions of how well a school matches their child's developmental needs.	88%
School Safety Perceptions of student physical and psychological safety at school.	85%

2,100 responses





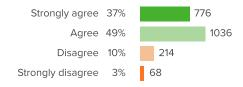
Family Efficacy

Your average

2,100 responses

How did people respond?

Q.1: I feel confident in making sure my child's school meets their learning needs.



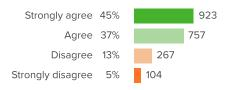
Favorable: 87%

Q.2: I feel confident helping my child manage their emotions.



Favorable: 91%

Q.3: I have talked with my child about the risks of using nicotine, electronic vape products, marijuana, alcohol and other drugs.



Favorable: 82%





Family Engagement

Your average

2,100 responses

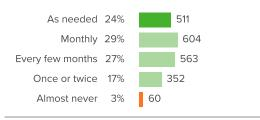
How did people respond?

Q.1: How often do you meet in person with teachers at your child's school?



Favorable: 86%

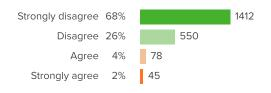
Q.2: In the past year, how often have you visited your child's school?



▲ 0 from last survey

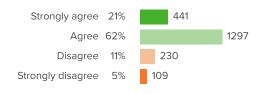
Favorable: 97%

Q.3: How big of a problem is the following issue for becoming involved with your child's current school: Concerns about getting to the school safely?



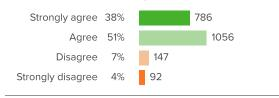
Favorable: 94%

Q.4: How big of a problem is the following issue for becoming involved with your child's current school: How busy your schedule is?



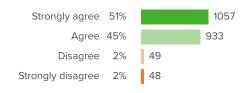
Favorable: 84%

Q.5: How big of a problem is the following issue for becoming involved with your child's current school: School staff seem too busy?



Favorable: 89%

Q.6: How big of a problem is the following issue for becoming involved with your child's current school: You feel unsure about how to communicate with the school?



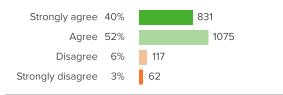
Favorable: 95%



"Fall 2024 2024 Family Survey - School Climate, Safety and Wellness, Family Survey"

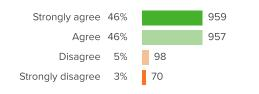


Q.7: How big of a problem is the following issue for becoming involved with your child's current school: The school provides little information about involvement opportunities?



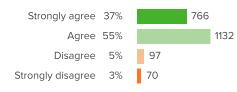
Favorable: 91%

Q.8: How big of a problem is the following issue for becoming involved with your child's current school: The school is not welcoming to parents?



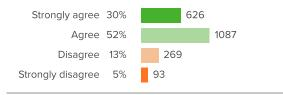
Favorable: 92%

Q.9: How big of a problem is the following issue for becoming involved with your child's current school: The school does not communicate well with people from your culture?



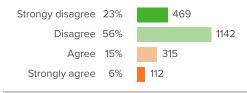
Favorable: 92%

Q.10: How big of a problem is the following issue for becoming involved with your child's current school: You do not feel a sense of belonging with your child's school community?



Favorable: 83%

Q.11: How big of a problem is the following issue for becoming involved with your child's current school: You worry that adults at the school will treat your child differently if you raise a concern?



Favorable: 79%





Family Support

Your average

2,100 responses

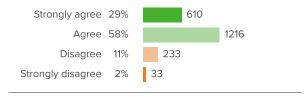
How did people respond?

Q.1: I feel confident helping my child with homework from school.



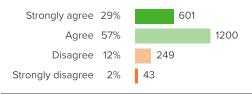
Favorable: 85%

Q.2: I know how my child is doing socially at school.



Favorable: 87%

Q.3: I feel confident helping my child navigate social issues at school.



Favorable: 86%





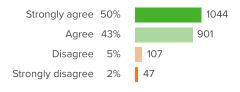
School Climate

Your average

2,100 responses

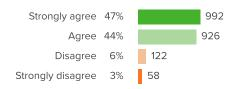
How did people respond?

Q.1: My child enjoys going to their school.



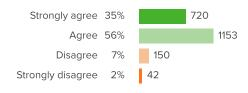
Favorable: 93%

Q.2: Administrators at my child's school create a school environment that helps children learn.



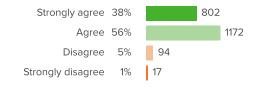
Favorable: 91%

Q.3: The diversity of children's backgrounds is valued at my child's school.



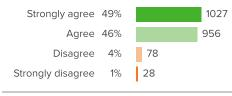
Favorable: 91%

Q.4: Overall, children at my child's school have respect for the staff.



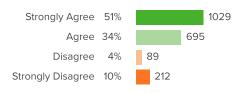
Favorable: 95%

Q.5: Overall, teachers at my child's school have respect for their students.



Favorable: 95%

Q.6: The restrictions against cell phones in classrooms has been helpful for the school environment.

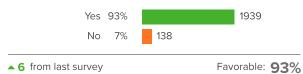


Favorable: 85%

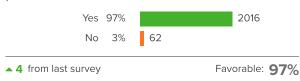


"Fall 2024 2024 Family Survey - School Climate, Safety and Wellness, Family Survey"





Q.8: My child is positively connected to at least one peer at school.







School Fit

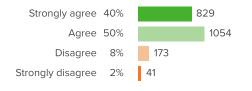
Your average

88%

2,100 responses

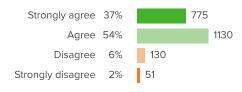
How did people respond?

Q.1: My child feels a sense of belonging at their school.



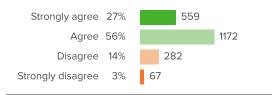
Favorable: 90%

 $\ensuremath{\mathbb{Q}}.2:$ My child's school is preparing them for their next academic year.



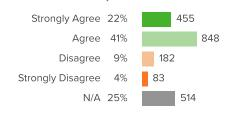
Favorable: 91%

Q.3: My child has opportunities to demonstrate their learning in a way that is different from a test or quiz.



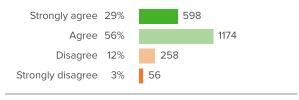
Favorable: 83%

Q.4: My child's school has effective procedures for behavior and discipline.



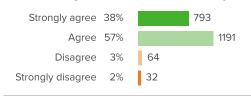
Favorable: 83%

Q.5: My child is comfortable asking for help from adults at their school.



Favorable: 85%

Q.6: My child's school is a good fit given my child's cultural background, race and/or ethnicity.



Favorable: 95%





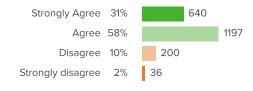
School Safety

Your average

2,100 responses

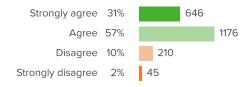
How did people respond?

Q.1: My child knows how to get help at school if they are worried about a friend.



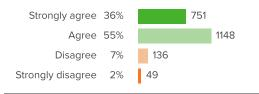
Favorable: 89%

Q.2: My child knows how to get help at school if they are worried or need support.



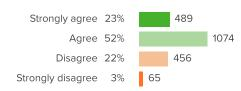
Favorable: 88%

Q.3: I feel confident in the safety procedures in my child's school.



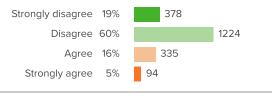
Favorable: 91%

Q.4: I know what to do in case of an emergency at my child's school.



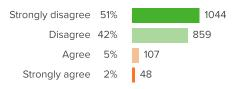
Favorable: 75%

Q.5: If a student is bullied at my child's school, it is difficult for them to get help from an adult.



Favorable: 79%

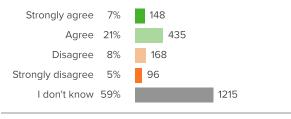
Q.6: My child has experienced cyberbullying from a classmate in the past year.



Favorable: 92%

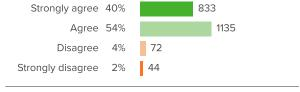


Q.7: My child's school addresses challenges involving drugs, alcohol and vaping.



Favorable: 69%

Q.8: Overall, my child feels safe at school.



Favorable: 94%

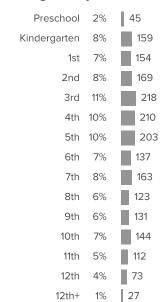




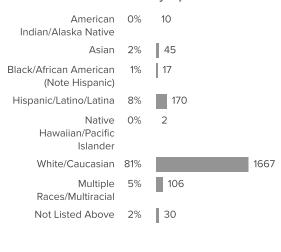
Background Questions

How did people respond?

Q.1: What grade is your child in?



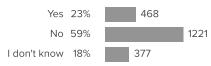
Q.2: What is your race or ethnicity? (Please fill in the circle that best describes you)



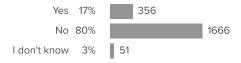
Q.3: Is English your first language?



Q.4: Does your child qualify for gifted and talented (GT) services and/or have an advanced learning plan (ALP)?



Q.5: Does your child receive special education services.



$\ensuremath{\mathbb{Q}}.6$: My child participates in extracurricular activities at their school.



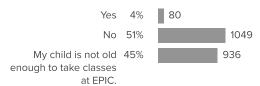




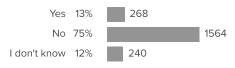
Q.7: My child participates in extracurricular activities outside of school.



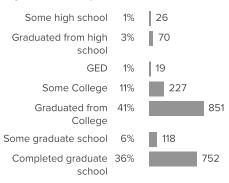
$\ensuremath{\mathsf{Q.8}}\xspace$. My child is currently taking classes at the EPIC Campus.



Q.9: Does your child qualify for free or reduced price meals?



Q.10: Please indicate the highest level of education you have completed.



Q.11: What is your relationship to your child?

